ALED1WNWL140PI



Figure 1. Physical photo of ALED1WNWL140PI



⇒ High Efficiency

High Power LED

Package: SMT Package
Half Angle (2Θ1/2): 140°

⇒ Application Power: 1W

Lens Color: Water Clear

➡ High Reliability and Stability

⇒ Good Heat Sink

SPECIFICATIONS

Table 1. Photoelectric Parameters (at TA=25°C)



Figure 2. Interior Packing Photo

APPLICATIONS

It can be widely used in lots of lighting areas, for example:

- General Lighting
- Advertisement
- **⇒** Architectural Lighting
- **⇒** Street Lamps
- Lighting Product
- Museum Showing Counter

Parameter	Symbol	Conditions	Min.	Avg.	Max.	Units
Luminous Intensity	Φ	IF=350mA	110	~	120	lm
Color rendering index	CRI		70	~	~	RA
Color Temperature	CCT		6000	~	6500	K
Spectral Line Half-Width	Δλ		~	~	~	nm
Forward Voltage	VF		3.00	~	3.40	V
Thermal Resistance Junction To Board	RΘJ-B			~	12	°C/W
Temperature Coefficient	ΔVF/ΔΤ		~	-2	~	mV/°C
Viewing Angle [1]	2Θ1/2		~	140	~	Deg.
Reverse Current	IR	VR=5V	~	~	10	μΑ

Notes:

- 1. Luminous flux is measured with an accuracy of $\pm 10\%$.
- 2.CCT is measured with an accuracy of \pm 100K.
- 3. wavelength is measured with an accuracy of ± 1 nm.
- 4. The forward voltage is measured with an accuracy of ± 0.1 V.

www.analogti.com

ALED1WNWL140PI

Table 2. Absolute Maximum Rating (at TA=25°C)

Parameter	Symbol	Ratings	Units	
Power Dissipation	PD	1.05	W	
Continuous Forward Current	IF	350	mA	
Peak Forward Current [2]	IF (Peak)	1000	mA	
LED Junction Temperature	TJ	120	°C	
Reverse Voltage	VR	5	V	
Operating Temperature Range	TOPR	-35°C To +60°C		
Storage Temperature Range	TSTG	-40°C To +100°C		
Manual Soldering Temperature	TSOL	350°C± 20°C For 3 Seconds		
ESD Sensitivity	ESD	4500V HBM		

Notes:

[1]. Tolerance Θ: 10%

[2].1/10 Duty Cycle 0.1ms Pulse Width.

Table 3. The Test Conditions and Test Results

Test Project	Reference Standard	Test Conditions	Record	Number Impaired
Thermal Resistance	JESD22-B106	Tsld=260 C,10sec	2 times	0/22
Thermal Cycling	JESD22-A104	-40 C 30min ↓↑ 5min 85 C 30min	1000 cycle	0/100
Thermal Shock	JESD22-A106	-40 C 15min ↑↓ 85 C 15min	1000 cycle	0/100
High Temperature Test	JESD22-A103	Ta=80 C	1000 hrs	0/100
Low Temperature Test	JESD22-A119	Ta= -40 C	1000 hrs	0/100
High Temperature Cycle Test Lights	JESD22-A105	On 5min -40 C >15min ↑ ↓ ↑ ↓<15min Off5min 80 C >15min	1000 cycle	0/100
High Temperature and Humidity Aging	JESD22-A101	60 C RH=90%	1000 hrs	0/100
Life Test	JESD22-A108	Ta=25 C	1000 hrs	0/100

Table 4. Impaired Judgment Standard

Project	Symbol	Test Conditions	Criteria
Solder Ability	~	~	Soldering area of more than 95%
Forward Voltage	VF	IF=350mA	The initial value of ±10%
Reverse Current	IR	VR=5 V	≤10uA
Luminous Intensity	ΦV	IF=350mA	Average attenuation ≤10%

www.analogti.com

ALED1WNWL140PI

TYPICAL CHARACTERISTIC CURVE

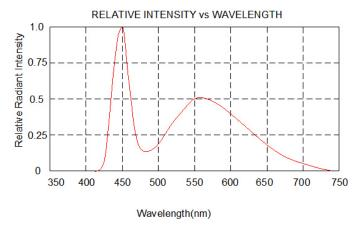


Figure 3. Relative Intensity VS Wavelength

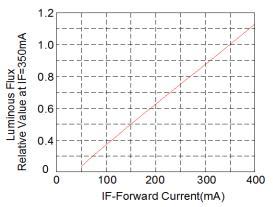


Figure 5. Forward Current VS Luminous Flux

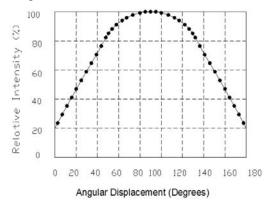


Figure 7. Space Radiation Curve

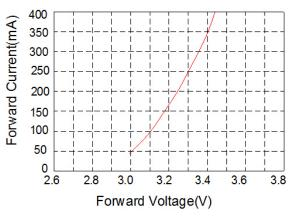


Figure 4. Forward Current-Forward Voltage

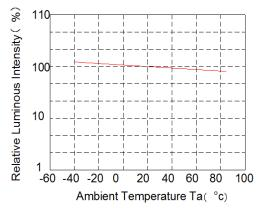


Figure 6. Relative Luminous Intensity VS Ambient Temperature

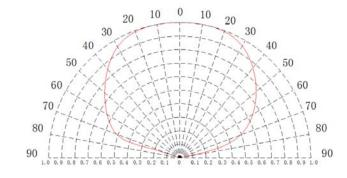


Figure 8. Angle Figure

CAUTIONS

LED is a light emitting device, in which blue light combines special fluorescent powder. The working current changes of LED can disturb the color of emitted light, so it needs consideration when using LED.

1. Damp proof package

When SMT package absorbs water, it will function when water is evaporated and expanded during soldering. This may damage the optical characteristics of LED, for which, damp proof package is used to insulate external moisture.

2. Storage condition

For unopened package:

www.analogti.com

High Efficiency LED



ALED1WNWL140PI

LED should be kept at 30°C or below, and relative humidity 60% or below. LED should be used within one year. Conform to the suggestion of absorbent material (silica gel) in damp proof package.

For opened package:

LED should be kept at 30°C or below, and relative humidity 50% or below. The soldering of LED should be completed within 168 hrs (7 days) after opening the damp proof package.

Repackage the unused LEDs in the damp proof package. Conform to the suggestion of absorbent material (silica gel) in damp proof package. It's suggested to seal the unused LEDs in the damp proof package.

When the storage of LED exceeds its storage time, dry it in the methods below.

Bake: over 48 hrs, at 60±5°C/4~10h (according to different ambient humidity)

3. Heat-sinking

The final heat dissipation design is vital to the product application. Please consider some necessary factors during system design, heat generated by LED, input power, the increase of temperature coefficient, thermal conductive circuit device and other components.

After the working current is confirmed, the max. ambient temperature of LED also needs to be guaranteed.

4. Clean

It's recommended to use low concentration ethanol as cleaning solvent for LED. When using other solvent, it should be confirmed in advance whether it will harm the packaging structure and silica gel.

According to laws and regulations all over the world, Freon solvent cannot be used to clean LED.

5. Static electricity

Static electricity or surge voltage can cause severe damage to LED.

It's recommended to wear anti-static wrist strap or gloves when using or handling LEDs.

All equipment and machinery should be properly grounded. This measure suits for all devices installed with LED, which fully considers the final product of the assembly.

During the assembling of LED, it's suggested to check if LED component is damaged by static electricity. It's easy to find the damage to the component.

(Suggestion: in low current, <20mA) damaged LED shows some unusual features, such as the increase of leakage current, forward voltage becoming lower, or unlit LED.

6. Others

Please note, when LED matrix driver is used, please make sure the backward voltage doesn't exceed the maximum rating.

LED light output intensity can discomfort human eyes, so preventive measures should be taken to ensure people cannot look straight into LED over a few seconds.

The component described in this LED datasheet is used in common electronic devices (street lamp, tunnel lamp, flashlight lamp and miner light, etc.).

When LED is working at the highest temperature, proper working current should be considered.

User can't make reverse engineering, dissection, and analysis on LED. Users should be noted when defects are found. Products shall be subject to any changes of product appearance and specification without additional notices.

NOTICE

- 1. ATI reserves the right to make changes to its products or to discontinue any product or service without notice, and advise customers to obtain the latest version of relevant information to verify, before placing orders, that information being relied on is current and complete.
- 2. All products are sold subject to the terms and conditions of sale supplied at the time of order acknowledgment, including those pertaining to warranty, patent infringement, and limitation of liability. Testing and other quality control techniques are utilized to the extent ATI deems necessary to support this warranty. Specific testing of all parameters of each device is not necessarily performed, except those mandated by government requirements.
- 3. Customers are responsible for their applications using ATI components. In order to minimize risks associated with the customers' applications, adequate design and operating safeguards must be provided by the customers to minimize inherent or procedural hazards. ATI assumes no liability for applications assistance or customer product design.
- 4. ATI does not warrant or represent that any license, either express or implied, is granted under any patent right, copyright, mask work right, or other intellectual property right of ATI covering or relating to any combination, machine, or process in

High Efficiency LED



ALED1WNWL140PI

which such products or services might be or are used. ATI's publication of information regarding any third party's products or services does not constitute ATI's approval, warranty or endorsement thereof.

5. IP (Intellectual Property) Ownership: ATI retains the ownership of full rights for special technologies and/or techniques embedded in its products, the designs for mechanics, optics, plus all modifications, improvements, and inventions made by ATI for its products and/or projects.